

INCOLOY® alloy 909 (UNS N19909) is a nickel-ironcobalt alloy whose outstanding characteristics are a constant low coefficient of thermal expansion, a constant modulus of elasticity, and high strength. The alloy is strengthened by a precipitation-hardening heat treatment made possible by additions of niobium and titanium. The chemical composition of INCOLOY alloy 909 is given in Table 1.

The combination of low expansion and high strength makes INCOLOY alloy 909 especially useful for gas turbines. The low expansion enables closer control of clearances and tolerances for greater power output and fuel efficiency. The high strength increases strength-to-weight ratios for lower weight in aircraft engines. For those reasons, INCOLOY alloy 909 is used for gas-turbine vanes, casings, shafts, and shrouds.

The properties of INCOLOY alloy 909 are attractive also for rocket-engine thrust chambers, ordnance hardware, springs, steam-turbine bolts, gauge blocks, instrumentation, and glass-sealing applications.

Table 1 - Limiting Chemical Composition, %

| Nickel | |
|----------|-----------|
| Cobalt | |
| Niobium | |
| Titanium | |
| Iron | Balance* |
| Silicon | 0.25-0.50 |
| Aluminum | |
| Carbon | 0.06 max. |
| | |

*Reference to the 'balance' of a composition does not guarantee this is exclusively of the element mentioned but that it predominates and others are present only in minimal quantities.

In the continuing evolution of SMC-developed low coefficient of expansion superalloys, Special Metals Corporation has introduced INCONEL® alloy 783, offering these improvements over INCOLOY alloy 909:

- Excellent resistance to oxidation to 1300°F (704°C)

Resistance to SAGBO comparable to that of INCONEL alloy 718

- 5% lower density than alloys 909 and 718

Better impact resistance

Processing characteristics comparable to alloy 718

Physical and Mechanical **P**roperties

Values for some physical properties of INCOLOY alloy 909 are listed in Table 2. The values were determined for age-hardened material. Curie temperature varies within the range shown depending on specific chemical composition of the material.

Thermal and electrical properties of age-hardened material are given in Table 3.

INCOLOY alloy 909 maintains its rigidity over a wide temperature range. As shown by Table 4, the modulus of elasticity remains nearly constant from room temperature to 1200°F (650°C). Elastic modulus was determined for age-hardened material, and testing was by a dynamic method.

The composition of INCOLOY alloy 909 is designed to provide a low and constant coefficient of thermal expansion. The alloy's expansion rate is about half the rate of other alloys having comparable strength. Figure 1 compares thermal expansion of INCOLOY alloy 909 and other high-strength alloys. The coefficient of expansion of INCOLOY alloy 909 is approximately 4.3 x 10^{-6} in/in/°F (7.7 µm/m°C) from room temperature to the inflection point (Curie temperature). At the inflection point, which is in the region of 800°F (425°C), the alloy changes from ferromagnetic to paramagnetic and displays higher expansion coefficients with increasing temperature.

The combination of low expansion and constant elastic modulus, in conjunction with relatively high thermal conductivity, makes INCOLOY alloy 909 highly resistant to thermal fatigue and thermal shock.

Table 2 - Physical Properties

| Density, lb/in ³ | 0.296 |
|--------------------------------------|---------|
| g/cm ³ | |
| Melting Range, °F | |
| °C | |
| Curie Temperature, °F | 750-850 |
| °C | |
| Young's Modulus, 10 ³ ksi | |
| GPa | |
| Shear Modulus, 10 ³ ksi | |
| GPa | |
| | |



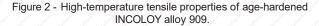
UCOLOY® Alloy 909

| Temperature | Specific Heat | Electrical R esistivity | Thermal Conductivity | | |
|-------------|---------------|--------------------------------|------------------------------|--|--|
| °F | Btu/lb-°F | ohm-circ mil/ft | Btu-in/ft ² -h-°F | | |
| 70 | 0.102 | 438 | 102.9ª | | |
| 200 | 0.107 | 498 | 112.0 | | |
| 400 | 0.113 | 586 | 123.5 | | |
| 600 | 0.120 | 659 | 132.7 | | |
| 800 | 0.127 | 711 | 139.6 | | |
| 1000 | 0.134 | 738 | 147.2 | | |
| 1200 | 0.140 | 750 | 154.3 | | |
| 1400 | 0.147 | 748 | 159.0 | | |
| 1600 | 0.154 | 741 | 30" 3" 3" " | | |
| 1800 | 0.161 | 749 | | | |
| 2000 | 0.167 | 766 | | | |
| °C | J/kg-°C | µohm-m | W/m-°C | | |
| 20 | 427 | 0.728 | 14.8ª | | |
| 100 | 450 | 0.840 | 16.3 17.8 18.9 19.8 | | |
| 200 | 473 | 0.968 | | | |
| 300 | 494 | 1.081 | | | |
| 400 | 525 | 1.165 | | | |
| 500 | 551 | 1.217 | 20.8 | | |
| 600 | 576 | 1.242 | 21.8 | | |
| 700 | 599 | 1.247 | 22.5 | | |
| 800 | 626 | 1.238 | 23.3ª | | |
| 900 | 653 | 1.232 | Start Start Tomas | | |
| 1000 | 678 | 1.248 | String Stringston | | |

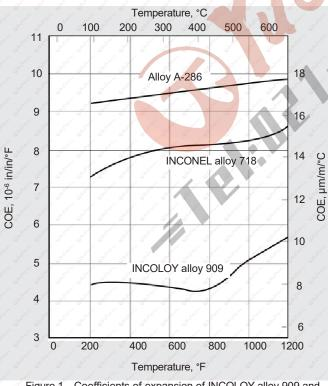
Table 3 - Thermal Properties of INCOLOY alloy 909

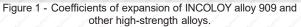
Table 4 - Effect of Temperature on Elastic Properties of INCOLOY alloy 909

| Tem | peratu | re | % Change from Room-Temperature Value | | | |
|-----|---------|------|--------------------------------------|----------------|--|--|
| ۴ | ANT STA | °C | Young's Modulus | Shear Modulus | | |
| 20 | 00 | 93 | + 0.6 | + 1.1 | | |
| 4(| 00 | 204 | s + 1.4 | of + 2.3 of o | | |
| 60 | 00 | 316 | + 2.7 | + 3.4 | | |
| 80 | 00 | 427 | + 3.3 | + 3.4 | | |
| 90 | 00 | 482 | + 3.5 | + 3.4 | | |
| 100 | 00 | 538 | + 2.5 | of of + 1.1 of | | |
| 120 | 00 | 649 | - 1.8 | - 2.3 | | |
| 14(| 00 | 760 | -7.7 | - 9.2 | | |
| 160 | 00 | 871 | - 14.7 | - 14.9 | | |
| 180 | 00 | 982 | - 22.0 | - 23.0 | | |
| 200 | 00 | 1093 | - 34.0 | - 37.0 | | |



^aExtrapolated value.





Mechanical Properties

In the age-hardened condition, INCOLOY alloy 909 has high mechanical properties at room temperature and retains much of its strength at temperatures to about 1200°F (650°C). All mechanical properties reported here are for material given the standard heat treatment:

Solution treat at 1800°F (980°C)/1 hr, air cool, plus age harden at 1325°F (720°C)/8 h, furnace cool at 100°F (55°C)/h to 1150°F (620°C)/8 h, air cool.

Table 5 gives tensile properties of INCOLOY alloy 909 at room temperature and at 1200°F (650°C). The effects of temperatures to 1400°F (760°C) on tensile properties are shown in Figure 2. Major decreases in strength do not occur until temperatures over 1200°F (650°C), where age hardening begins to lose its effectiveness.

Previously developed low-expansion superalloys may be susceptible to grain-boundary oxygen embrittlement at high temperatures and consequent poor notch-bar rupture strength. Special processing or long, over-aging heat treatments are needed to alleviate the problem. INCOLOY alloy 909 achieves, primarily through its silicon content, good notch-rupture properties with conventional processing and heat treatment. Typical rupture strength of INCOLOY alloy 909 is shown in Figure 3. The notch-bar tests, conducted at 1000°F (540°C), showed strength levels comparable to those obtained with smooth-bar tests.

An indication of the resistance of INCOLOY alloy 909 to stress-accelerated grain-boundary oxidation is shown in Figure 4, which compares creep crack-growth rates for INCOLOY alloy 909 and INCOLOY alloy 903. The tests were conducted with fatigue-precracked specimens in air at 1000°F (540°C). INCOLOY alloy 903 is another low-expansion superalloy similar in composition to INCOLOY alloy 909.

Stress-rupture test conditions can greatly affect the measured rupture strengths of low-expansion superalloys. Alignment of the specimen during testing is especially significant.

INCOLOY alloy 909 also offers improved low-cycle fatigue strength compared to INCOLOY alloy 903. Notched ($K_t = 2.0$) low-cycle fatigue tests were conducted in air at 1000°F (540°C) at 20 cpm under load control. The results, shown in Figure 5, illustrate the vastly improved notched LCF strength of INCOLOY alloy 909.

Room-temperature mechanical properties of INCOLOY alloy 909 after extended (1000-h) exposure to high temperatures are given in Table 6. The test results indicate that no deleterious phases were formed during the exposure period.

| Sterrer | Temperature | | on Station Sec | Yield Stre Offset) | ngth (0.2% | Tensile | Strength | Elongation (%) |) R eduction of Area, % |
|---------|------------------|---------------|----------------|-----------------------|------------|-------------|-------------------------------------|----------------|-----------------------------------|
| | ° °F | 300 - 300 | °C | ksi | MPa | MPa ksi MPa | a and and a start and and a start a | | |
| Ster | ا ر ک | Jerre Sterre | 20 | 150 | 1034 | 185 | 1276 | a 15 a a | 30 |
| | 1200 | | 650 | 125 | 862 | 150 🧹 | 1034 | d d d 25 d d | 60 50 50 |

Table 5 - Typical Tensile Properties of Age-Hardened INCOLOY alloy 909

Table 6 - Room-Temperature Tensile Properties of Age-Hardened Material After 1000-h Exposure to Elevated Temperatures

| E | Exposure Temperature | | Yield Strength (0.2% Offset) | | Tensile Strength | | Elongation (%) | | Reduction of Area, |
|-------|----------------------|---------|---------------------------------|------|------------------|---------|----------------|----------------|--------------------|
| Store | Star Star | °C° °C | ksi | MPa | 🧹 ksi 🗸 | 🎸 MPa 🗸 | o terr oter | | % |
| State | No Exposur | e di di | 148 | 1020 | ് 190 ് | 1310 | State State | ి 16 హి. హి. బ | 32 0 0 |
| | 1100 | 595 | 159 | 1096 | 195 | 1345 | station state | 12 | 29 |
| | 1200 | 650 | 146 | 1007 | 186 | 1282 | Staff St | 14 | 30 |
| | 1300 | 705 | 100 | 690 | 142 | 979 | Str. Str. | 10 | 16 |

INCOLOY® alloy 909

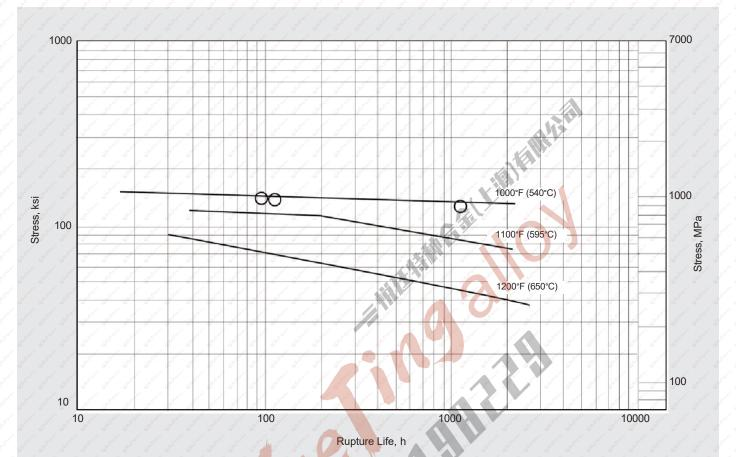
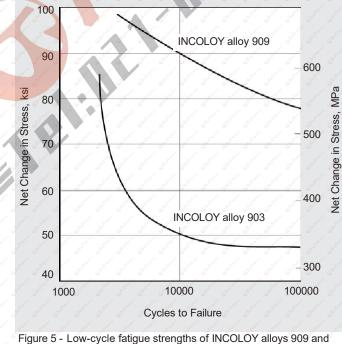
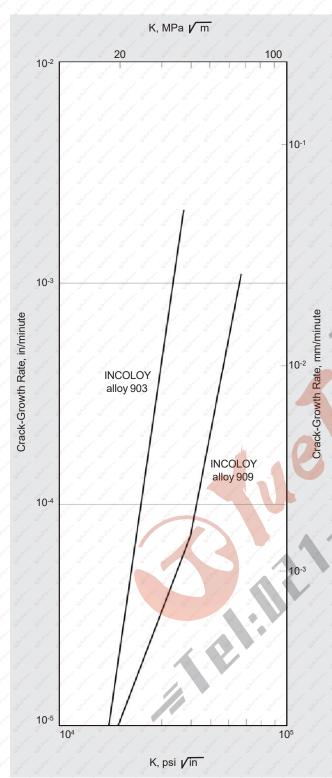


Figure 3 - Rupture Strength of age-hardened INCOLOY alloy 909. Curves represent smooth-bar tests. Symbols at 1000°F (540°C) indicate notch-bar tests.



903 at 1000°F (540°C).

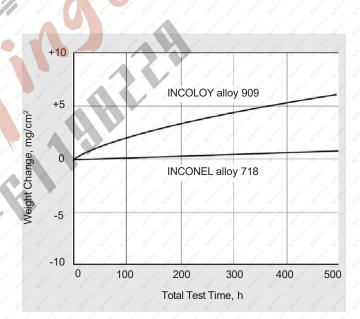
INCOLOY® alloy 909



Corrosion Resistance

INCOLOY alloy 909 contains no chromium because the presence of that element would increase thermal expansion rate. The absence of chromium, however, makes the alloy more susceptible to oxidation in high-temperature atmospheres. In some applications, INCOLOY alloy 909 may require a protective coating to prevent excessive oxidation. Figure 6 compares INCOLOY alloy 909 with INCONEL alloy 718 (19% chromium) in a cyclic oxidation test at 1200°F (650°C).

A characteristic of INCOLOY alloy 909 is that, unlike other materials of comparable strength, it resists embrittlement by high-pressure hydrogen.



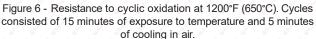


Figure 4 - Creep crack-growth rates of age-hardened material at 1000°F (540°C) in air.

Fabrication

INCOLOY aloy 909 has good fabricability and can be formed, machined, and welded by conventional procedures for nickel alloys. In most operations, its behavior is similar to that of INCONEL alloy 718.

Hot Forming

The temperature range for hot forming of INCOLOY alloy 909 is 1600°F to 2050°F (870°C to 1120°C). The following sequence is recommended to achieve an optimum combination of tensile and rupture properties.

- 1. Initial forging after the metal has been heated to 1940°F to 2050°F (1060°C to 1120°C).
- Intermediate forging with 25% reduction after a heating temperature of 1825°F to 1925°F (995°C to 1050°C). A warm-work and reheat sequence at this stage will produce grain refinement, a lower recrystallization temperature, and improved properties in the finished product.
- Finish forging with 20% to 25% reduction after a heating temperature of 1800°F to 1875°F (980°C to 1025°C). The temperature of the workpiece should be lower than 1750°F (955°C) during most of the finishing operation.

Hot-formed material should not be cooled by water quenching. Air cooling is recommended. High stresses developed in the metal by water quenching may lead to unfavorable precipitate morphology and resultant lower tensile properties.

Machining

INCOLOY alloy 909 is machined by conventional practices for high-strength nickel alloys. The tooling and procedures given for Group D-2 alloys in the Special Metals publication "Machining" on the website, <u>www.yttzhj.com</u>, should be used. Rough machining should be done with the material in the annealed condition.

Welding

INCOLOY alloy 909 is readily welded by the gas-tungstenarc process. General information on surface preparation, joint design and welding technique is available in the publication "Joining" on the Special Metals website, www.yttzhj.com.

Specific welding recommendations may be obtained from Special Metals.

Heat Treatment

Solution annealing before age hardening normally should be done at 1800°F (980°C). For optimum mechanical properties, the recommended age-hardening treatment is 1325°F (720°C)/8 h, furnace cool at 100°F (55°C)/h to 1150°F (620°C)/8 h, air cool.

Available Products and Specifications

INCOLOY alloy 909 is designated as UNS N19909. Standard product forms include sheet, plate, rod, bar, wire rod, forging stock and hot-rolled profile.

Billets - SAE AMS 5884

Bars and forgings - SAE AMS 5892

Sheet and strip - SAE AMS 5893.

Publication Number SMC-077 Copyright © Special Metals Corporation, 2004 (Sept 04)

INCOLOY and INCONEL are trademarks of the Special Metals Corporation group of companies.

The data contained in this publication is for informational purposes only and may be revised at any time without prior notice. The data is believed to be accurate and reliable, but Special Metals makes no representation or warranty of any kind (express or implied) and assumes no liability with respect to the accuracy or completeness of the information contained herein. Although the data is believed to be representative of the product, the actual characteristics or performance of the product may vary from what is shown in this publication. Nothing contained in this publication should be construed as guaranteeing the product for a particular use or application.

The Special Metals Corporation **t**rademarks include:

BRIGHTRAY® CORRONEL® DEPOLARIZED® DURANICKEL® FERRY® **INCOBAR® INCOCLAD® INCO-CORED® INCOFLUX® INCOLOY® INCONEL® INCOTEST® INCOTHERM® INCO-WELD® KOTHERM® MONEL**®

NILO® NILOMAG® NIMONIC® NIMONIC® NIOTHERM® NI-ROD® NI-SPAN-C® RESISTOHM® UDIMAR® UDIMAR® UDIMET® 601GC® 625LCF® 718SPF™ 725NDUR® 800HT® 956HT™

